



Use Du-Bro M OR Strip plastic from small g and CA to en control rods

Fabricate contro from spare micr control arms or Zip-Ties. etail rol rods licro E/Z Links cover auge wire ds of ol horns o servo nylon

FOAMe-3D Park Flyer Designed

d by Steven Gibson

Wing cut from one piece of Depron foam





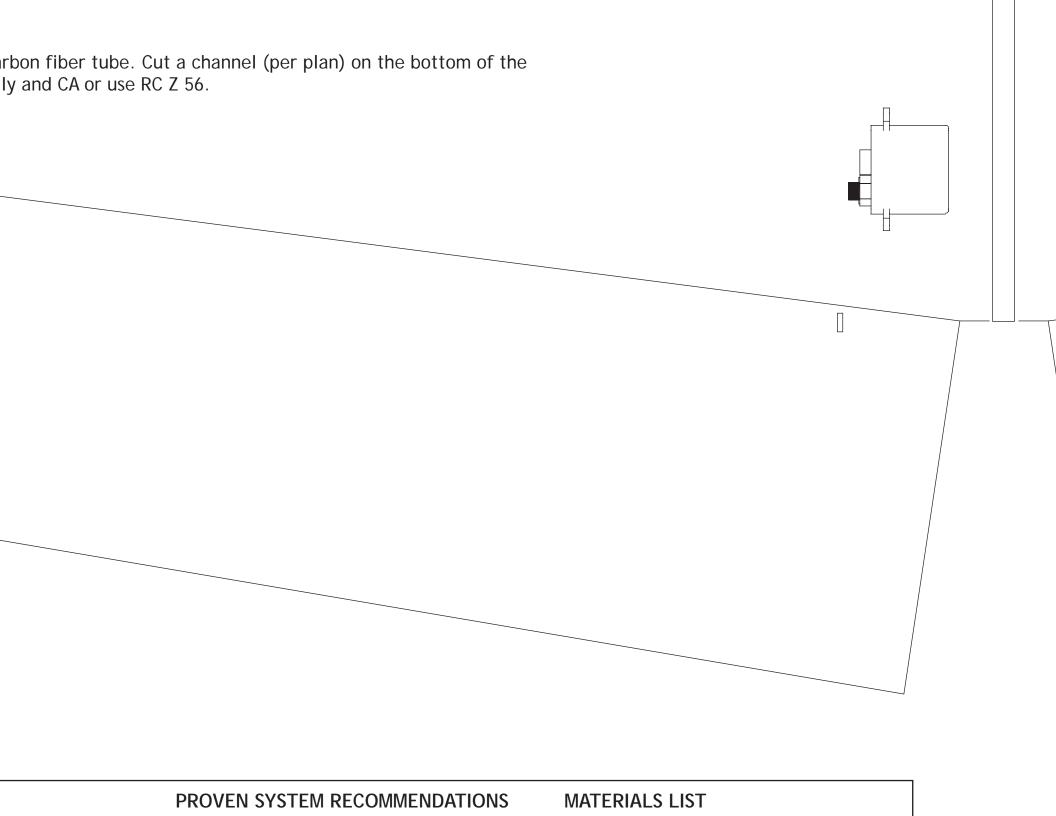
Hinge Detai Use 1" wide clear packing tape for hinges. Clean all rubbing alcohol before to Tap



ig I parts with


aping.

эе

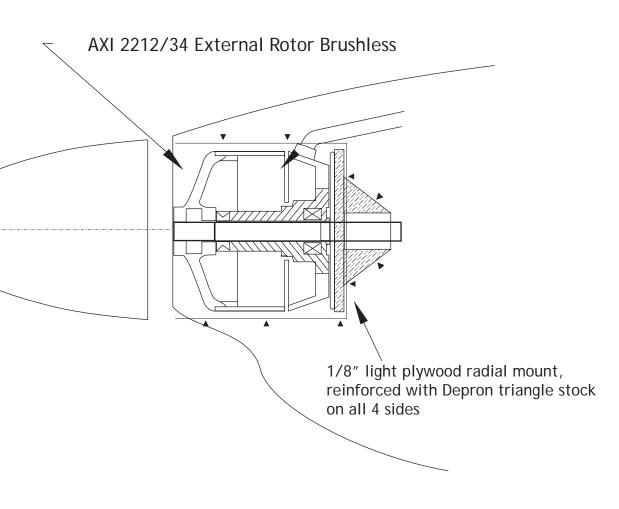








Alternative AXI Brushless Motor setup







Lighty coat back of plan parts with Spray Adhesive, apply each part to Depron. Carefully cut each part out using a strightedge and #11 Xacto.

Drv fit

fit gearbox 4

200mAh-Li-Poly



assembly--check alignment

Rx and Servos

- * GWS R-6NII 5ch receiver or Hitec Electron 6 FM
- * 4 Waypoint W-084 Micro Servos or Hitec HS 55

Brushed Motor (Good performance)

- * GWS EPS350C "DS" Gearing Motor
- * GWS ICS-300 Speed Controller
- * Prop GWS 12x6 Slow Flyer
- * 3 Cell-800-1200mAh-11.1v Li-Poly Battery

Brushless Motor

- * AXI 2212/34 outrunner (Max performance)
- * Phoenix 25amp speed controller
- * 3 Cell 700-1200mAh-11.1v Li-Poly Battery
- * APC 12x3.8 electric slow flyer OR...
- * HiMaxx 5100 or 5400 (Max performance) w/GWS 350C "DS" gearbobx
- * Phoenix 25amp speed controller
- * 3 Cell 700-1200mAh-11.1v Li-Poly Battery
- * APC 12x3.8 electric slow flyer

- * Depron 6mm White (www.depronusa.com)
- * 30" 4mm & 2mm wrapped carbon fiber tube
- * Medium or Thick foam friendly CA
- * Foam friendly CA accelerator
- * JZ Products Super RC "Z" 56 glue
- * 1" Self-sticking Hook & Loop (Velcro) tape
- * Clear packing tape
- * 4 Du-Bro Micro Control Horns No. 848
- * 4 Du-Bro Micro E/Z Links No. 849
- * 1" wide self-sticking hook & Loop (Velcro)
- * .032 wire control arms
- * 1/2" Nylon Filament Strapping (3M brand)
- * Zagi tape for trim scheme (optional)
- * Straight edge razorblades
- * No. 11 Xacto knife
- * Metal yardstick
- * 3M Photomount Spray Adhesive (for plan transfer to Depron)

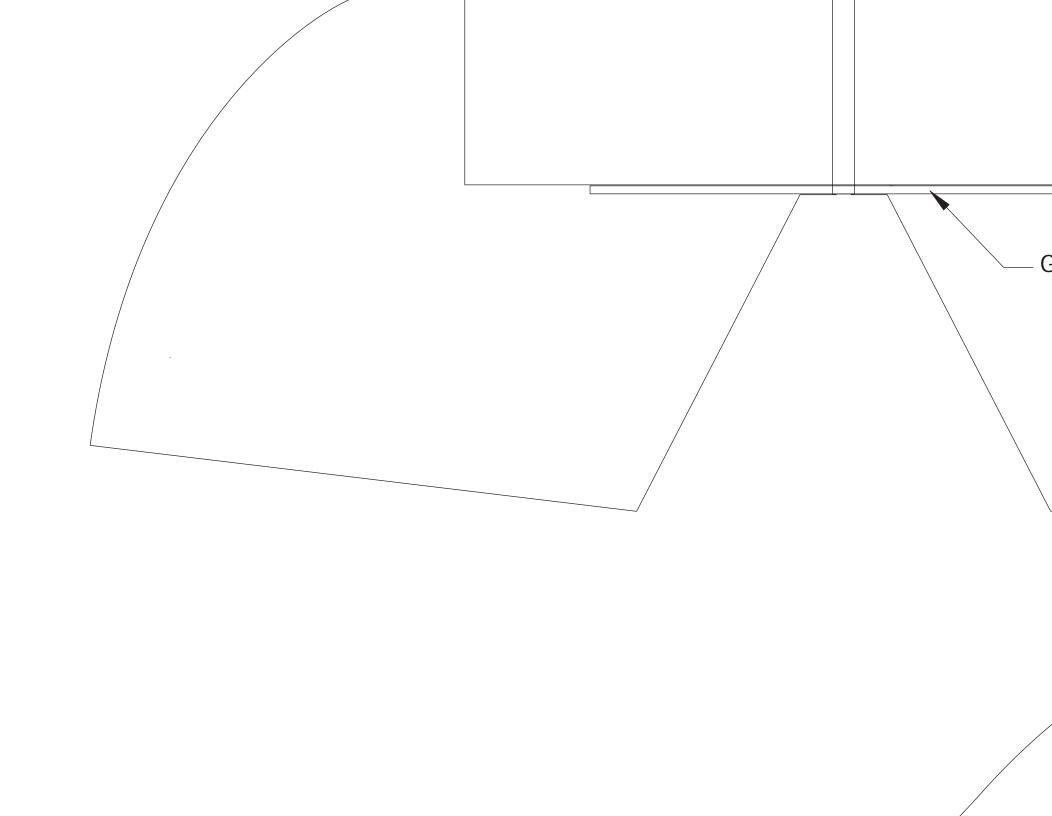


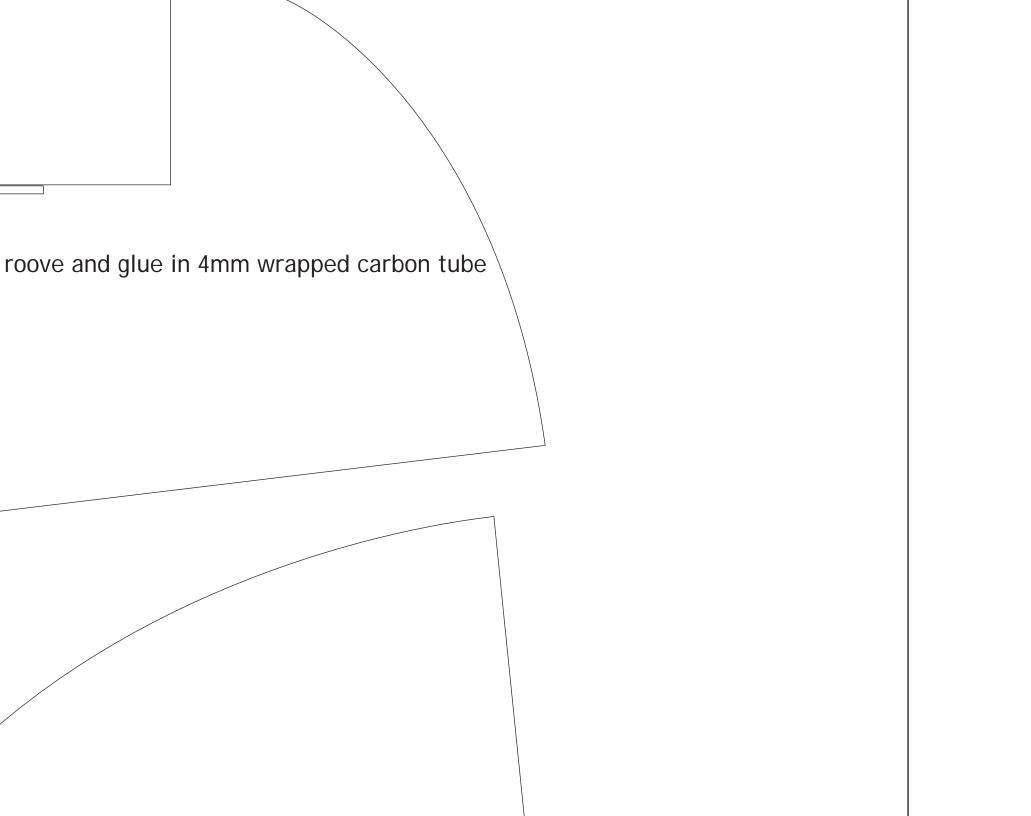
A Rotary Tool Cutting Adapter is perfect for clean easy to make grooves for Fiber Carbon rod stiffiners.



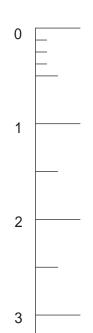
Colored Zagi tape works great for trim. It's best to trim each part before assembly.



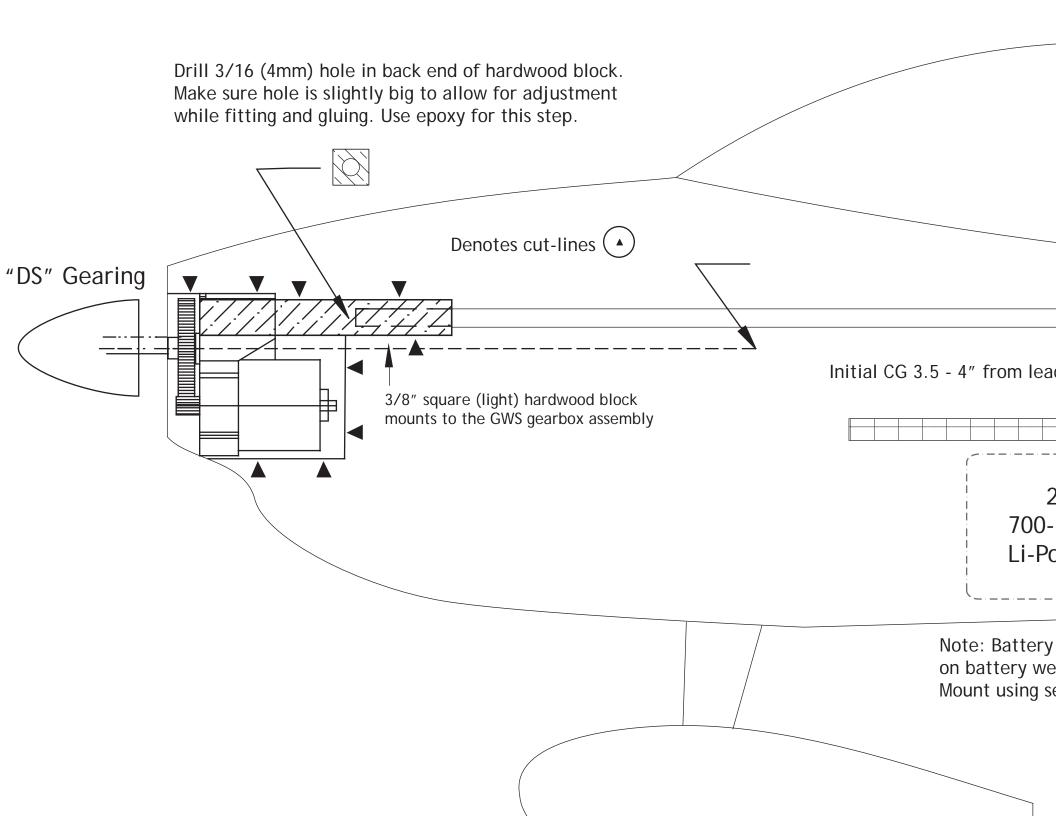


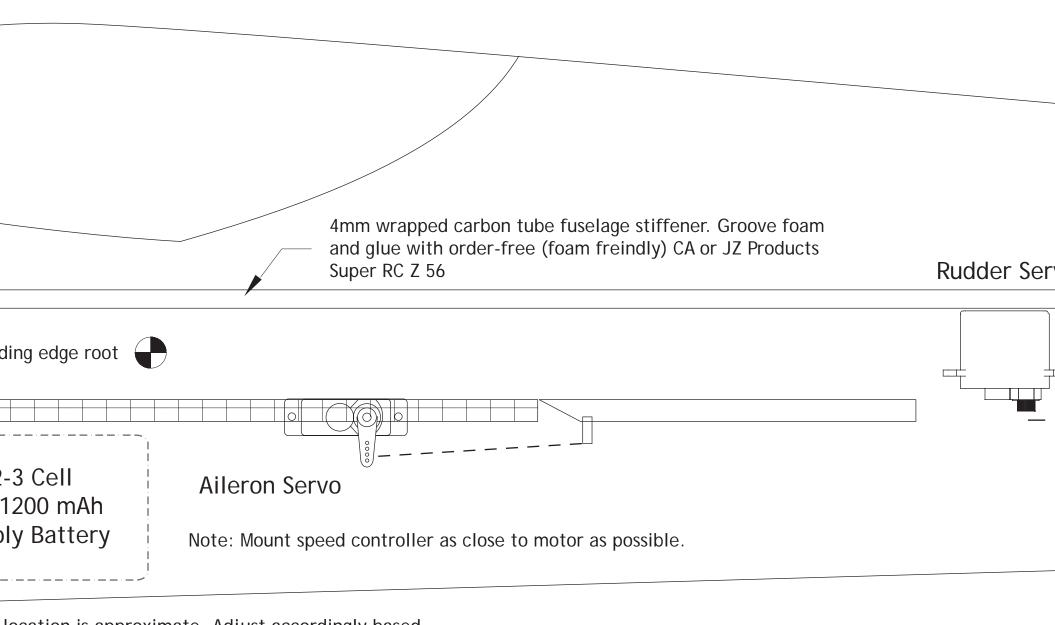


GWS EPS350C

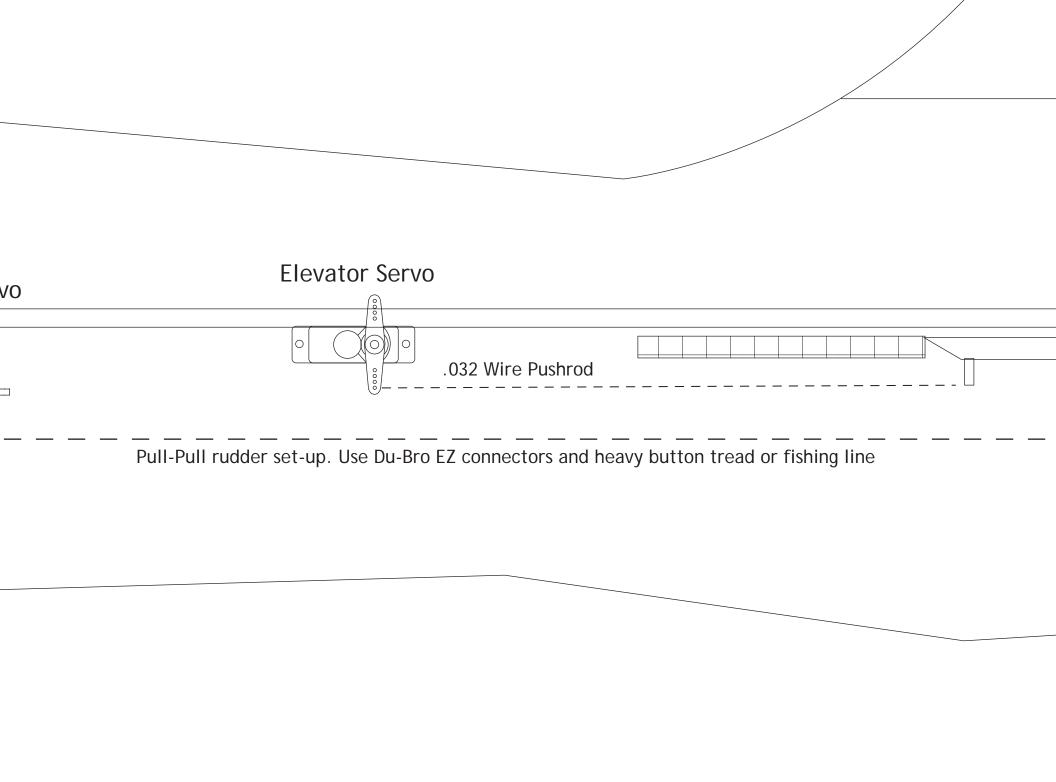


Inch Scale reference, check after printing.





location is approximate. Adjust accordingly based ight, dimensions and desired flight characteristics. elf-sticking hook and loop (Velcro) tape.

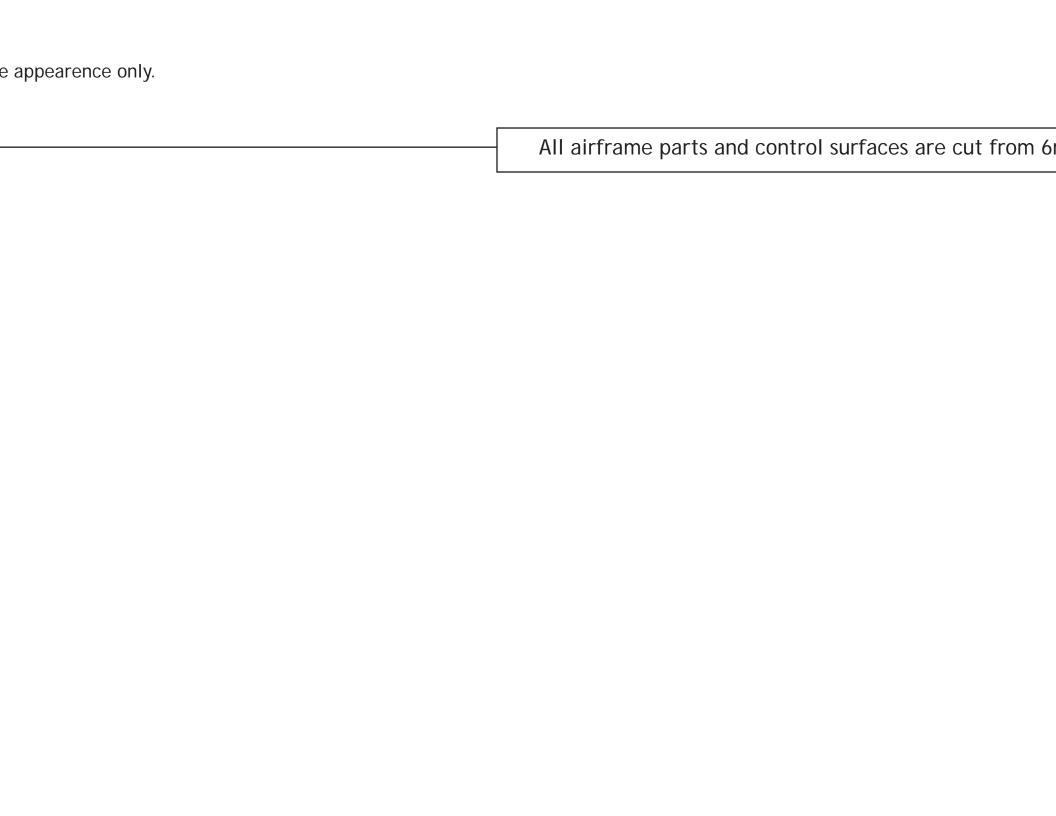




Control Horns (Du-Bro Micro)

4			
	3	2	1

Landing gear optrional. For scal



mm Deporn Foam